NICE Guidelines on EVAR and F-EVAR – is better case selection the key?

Professor Andrew W. Bradbury
Sampson Gamgee Professor of Vascular Surgery
University of Birmingham, UK
Friday 30 November 2018 – 11.50-12.00 – Lomond







The Vascular Societies' Annual Scientific Meeting 2018

In conjunction with the Vascular Society of Great Britain and Ireland, the Society of Vascular Nurses, and the Society for Vascular Technology of Great Britain and Ireland.

28th – 30th November 2018 Scottish Event Campus, Glasgow

EVAR-1: OSR "dominates" EVAR (cheaper and more QALYs)



Endovascular versus open repair of abdominal aortic aneurysm in 15-years' follow-up of the UK endovascular aneurysm repair trial 1 (EVAR trial 1): a randomised controlled trial

NICE HE analysis - OSR "dominates" EVAR ICER is **infinity**

Robust to the most extreme sensitivity testing

What should we do?

EVAR-2: > £300-400K per QALY

Every EVAR-2 intervention denies at least 15-20 other people clinically and costeffective NHS treatment

One EVAR-2 =

- c. **50+** venous leg ulcer patients endovenous ablation, EVRA trial
- c. 200+ IC patients having a supervised exercise programme

What should we do?

The NEW ENGLAND JOURNAL of MEDICINE

ORIGINAL ARTICLE

Endovascular Repair of Aortic Aneurysm in Patients Physically Ineligible for Open Repair

The United Kingdom EVAR Trial Investigators*

ABSTRACT

BACKGROUND

Endovascular repair of abdominal aortic aneurysm was originally developed for patients who were considered to be physically ineligible for open surgical repair. Data are lacking on the question of whether endovascular repair reduces the rate of death among these patients.

METHOD:

From 1999 through 2004 at 33 hospitals in the United Kingdom, we randomly assigned 404 patients with large abdominal aortic aneurysms (25.5 cm in diameter) who were considered to be physically ineligible for open repair to undergo either endovascular repair or no repair; 197 patients were assigned to undergo endovascular repair, and 207 were assigned to have no intervention. Patients were followed for rates of death, graft-related complications and reinterventions, and costs until the end of 2009. Cox regression was used to compare outcomes in the two groups.

RESULTS

The 30-day operative mortality was 7.3% in the endovascular-repair group. The overall rate of aneurysm rupture in the no-intervention group was 12.4 (95% confidence interval [CI], 9.6 to 16.2) per 100 person-years. Aneurysm-related mortality was lower in the endovascular-repair group (adjusted hazard ratio, 0.53; 95% CI, 0.32 to 0.89; P=0.02). This advantage did not result in any benefit in terms of total mortality (adjusted hazard ratio, 0.99; 95% CI, 0.78 to 1.27; P=0.97). A total of 48% of patients who survived endovascular repair had graft-related complications, and 27% required reintervention within the first 6 years. During 8 years of follow-up, endovascular repair was considerably more expensive than no repair (cost difference, £9,826 [U.S. \$14,867]; 95% CI, 7,638 to 12,013 [11,556 to 18,176]).

CONCLUSIONS

In this randomized trial involving patients who were physically ineligible for open repair, endovascular repair of abdominal aortic aneurysm was associated with a significantly lower rate of aneurysm-related mortality than no repair. However, endovascular repair was not associated with a reduction in the rate of death from any cause. The rates of graft-related complications and reinterventions were higher with endovascular repair, and it was more costly. (Current Controlled Trials number, ISRCTN55703451.)

Post-NICE EVAR Options

Ignore EVAR 1/2 trials – "business as usual"?

- Patient outcomes poorer overall?
- Mis-use of NHS resources?
- Commissioning? (NHS England, specialised)
- NICE? NIHR? RCTs? Evidence-based surgery?

Disinvest in EVAR - draft NICE guidelines?

Utilitarian distributive justice

Perform more RCT's?

Ethical ? Funding? Time?

Post-NICE EVAR Options

Select people "more carefully" for EVAR? How?

Anatomy

- Size
- IFU

Patients

- Age
- Gender
- Morbidity
- Choice

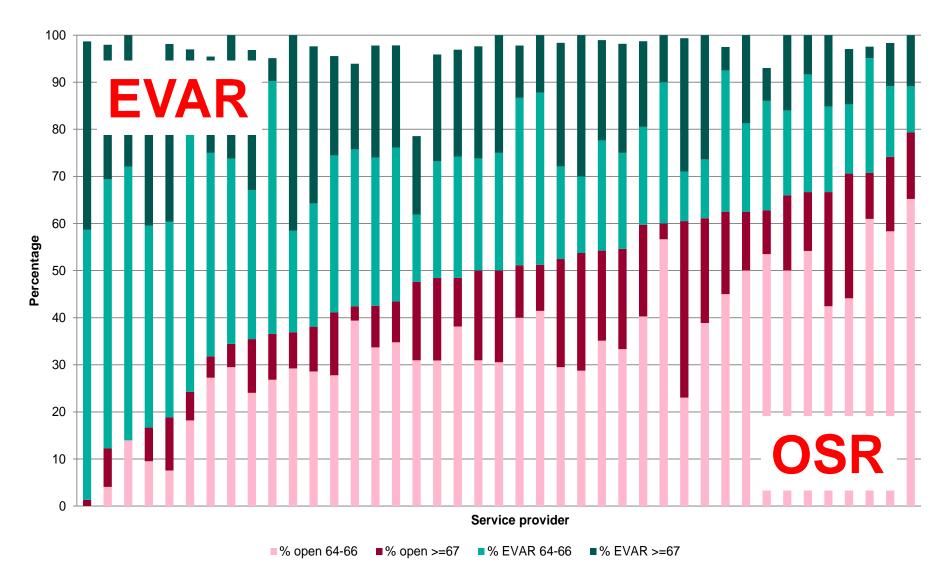


National AAA Screening Programme



NAASP – patient selection

AAA repair method by age 2009 to 2016 for each screening centre



Patient selection

Does this variation in practice represent appropriate personalized shared decision making based upon sound clinical judgement?




Patient selection

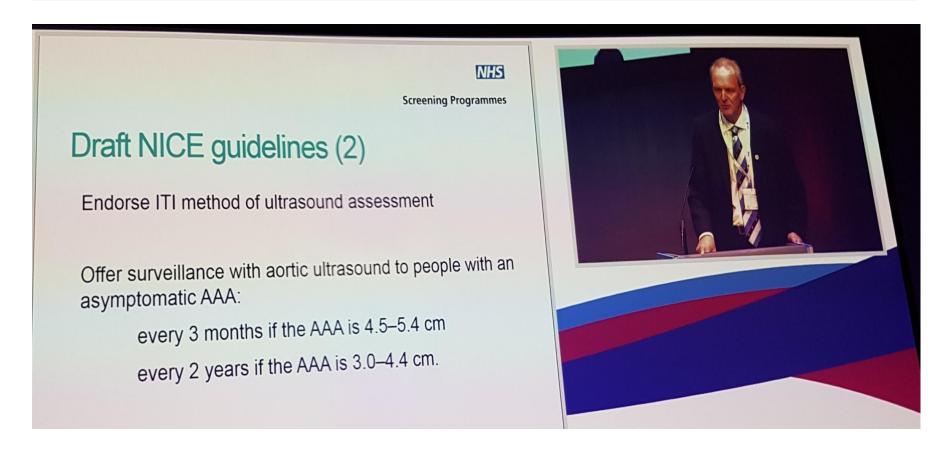
Or is it, in reality, the product of fairly arbitrary decision making based upon local preferences in the absence of a strong evidence base as to who should have intervention and, if so, what



NICE Guidelines in Context




National AAA Screening Programme



AAA grow much less quickly than we thought Agreed 'doubling' of screening intervals

National AAA Screening Programme



AAA rupture much less often than we thought AAA 50-54mm I-to-I (55-60mm on CT?)

Rupture risk 0.4% / year (1 / 250)

55mm threshold? NNT?

Patient choice?

Utilitarianism "It is the greatest happiness of the greatest number that is the measure of right and wrong"


HE Consideration Does this treatment / intervention produce more health than its cost will take away (or vice versa)?

Exercise for IC £771-1608

EVAR-1 (infinity) / EVAR-2 (>£300K)

NICE social value judgments

Distributive justice



People can only make rational choices based on accurate advice which is based on sound evidence, which is lacking People cannot always have what they want

NICE guideline committees

NICE guideline advisory committees do the "science" and not the "politics" Committees can only work in accordance with the policies and procedures (social value judgements) agreed by NICE and DoH Colleagues, and the patients with 'lived experience', who sit on these multi-disciplinary committees have no CoI, and give a very considerable amount of their valuable time, completely unpaid, over a 2-3 year period

NICE AAA guideline committee

So I would politely ask that you please treat them with the respect they deserve for their service



All of the recommendations were unanimously agreed

(without and without the vascular and endovascular surgeons in the room)

EVAR and F-EVAR – is better case selection the key?

Yes, probably, in an ideal world
But, at present, we do not have the tools / data
So, until such time as we do, we have to use the
best evidence we have to make the best use of
the limited resources we have for the most people







28th – 30th November 2018 Scottish Event Campus, Glasgow The Vascular Societies' Annual Scientific Meeting 2018

In conjunction with the Vascular Society of Great Britain and Ireland, the Society of Vascular Nurses, and the Society for Vascular Technology of Great Britain and Ireland.